

MONTHLY INVESTMENT REPORT (unaudited)
June 30, 2014



Texas Comptroller Leadership Circle Platinum Member HARRIS COUNTY DEPARTMENT OF EDUCATION (HCDE)

and

HCDE PUBLIC FACILITY CORPORATION (PFC)



MONTHLY INVESTMENT REPORT (unaudited) PURPOSE OF REPORT

- State compliance with state law, HCDE policy and investment strategy.
 Texas Government Code, Section 2256, <u>Public Funds Investment Act</u>; and HCDE CDA (LEGAL) and CDA (LOCAL), <u>Other Revenues: Investments</u>
- Describe investment position at report date.
 HCDE Portfolio by Investment Type
 PFC Portfolio by Investment Type
- State account or fund for each investment asset.
 HCDE Investment Earnings Reports
 PFC Investment Earnings Reports
- State book and market value for each investment asset at beginning and end of the period [quarter].
 HCDE Inventory Report
 PFC Inventory Report
- Present a summary statement for each pooled fund group, including beginning market value; additions
 and changes to market value during the period [quarter]; and ending market value.

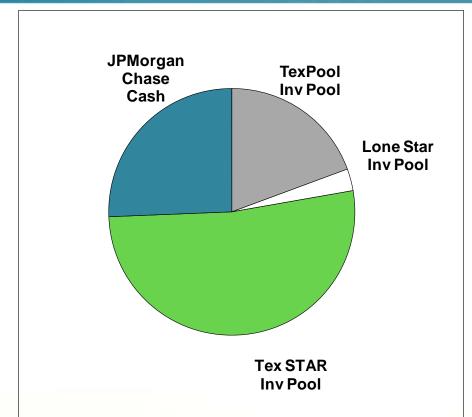
HCDE Inventory Report PFC Inventory Report

MONTHLY INVESTMENT REPORT (unaudited) INVESTMENTS BY FUND BY TYPE AT June 30, 2014



INVESTMENT TYPE	(a) GENERAL FUND	(b) RETIREMENT LEAVE FUND	(c) AGENCY FUNDS	(d) TOTAL HCDE (a) + (b) + (c)	(e) PUBLIC FACILITY CORP	(f) TOTAL FUNDS (d) + (e)
Lone Star Investment Pool	502,131	<u>-</u>	-	502,131	0	502,131
TexPool Investment Pool	2,528,590	866,163	-	3,394,753	0	3,394,753
TexSTAR Investment Pool	21,512,096	-	-	21,512,096	0	21,512,096
Bank-Cash	3,439,592	-	32,603	3,472,196	1,021,734	4,493,929
Totals:	27,982,410	866,163	32,603	28,881,176	1,021,734	29,902,910

MONTHLY INVESTMENT REPORT (unaudited) HCDE Portfolio by Investment Type at June 30, 2014 \$28,881,176

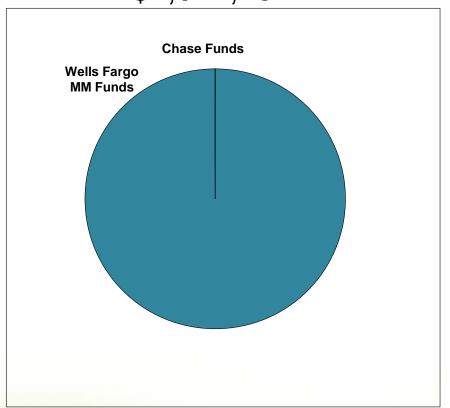


HCDE					
INVESTMENT TYPE	AMT INVESTED	% OF TOTAL			
Bank Money Market Fund Sweep	\$3,472,196	12%			
Investment Pools	\$ 25,408,980	88%			



MONTHLY INVESTMENT REPORT (unaudited) HCDE Portfolio by Investment Type at June 30, 2014

\$1,021,734



HCDE PFC					
INVESTMENT TYPE	% OF TOTAL				
Bank Money Market Fund Sweep	\$1,021,734	100%			



MONTHLY INVESTMENT REPORT (unaudited) Investment Portfolio Comparison

June 30, 2013 vs. June 30, 2014

	2013	2014	\$ CHANGE FROM A YEAR AGO *	% CHANGE FROM A YEAR AGO
HCDE:				
Lone Star Inv. Pool	501,896	502,131	\$235	0%
TexSTAR Inv. Pool	19,781,824	21,512,096	\$1,730,272	9%
TexPool Inv. Pool	3,393,507	3,394,753	\$1,246	0%
Bank – Sweep & Checking	2,370,115	3,472,196	\$1,102,080	46%
Totals:	\$26,047,342	\$28,881,176	\$2,833,834	11%
HCDE PUBLIC FACILITY CORPORATION:	1,048,594	1,021,734	(\$26,860)	-1%
Totals:	\$ 27,095,936	\$ 29,902,910	\$2,806,973	10%

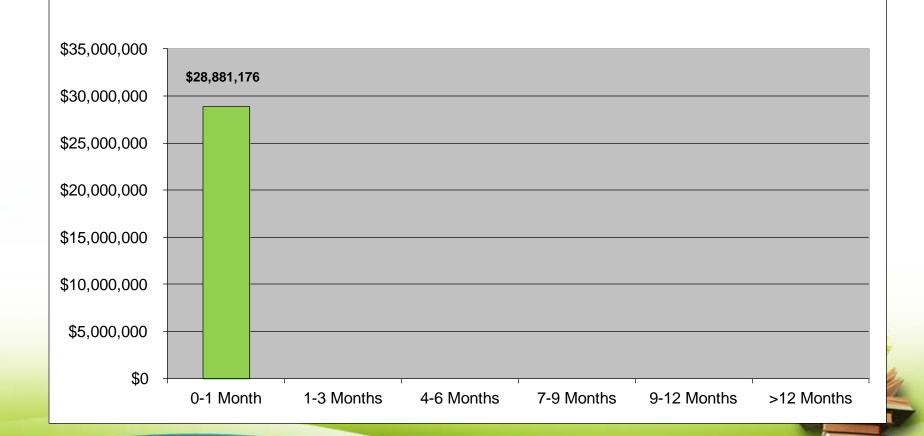
^{*} Note: This column is the comparison of the portfolio from one year ago to this year. The change represents the net additions, deletions, or withdrawals for the period.



MONTHLY INVESTMENT REPORT (unaudited)

HARRIS COUNTY DEPARTMENT OF EDUCATION

General Fund Portfolio by Maturity Dates \$28,881,176 As of June 30, 2014



MONTHLY INVESTMENT REPORT (unaudited) Investment Portfolio at June 30, 2014

HCDE: Book Value	\$28,881,176
Market Value	\$28,881,176
Unrealized Gain/(Loss) *	(\$0)
Fiscal Year-to-Date Earnings, HCDE Funds:	\$6,790
HCDE PFC: Book Value	\$1,021,734
■ Market Value	\$1,021,734
Unrealized Gain/(Loss) *	(\$0)
 Fiscal Year-to-Date Earnings, HCDE PFC Funds: 	\$10

* The loss will not be realized if HCDE holds investments until maturity.

MONTHLY INVESTMENT REPORT (unaudited) Summary Report at June 30, 2014

Beginning Book Value	\$29,957,081
Beginning Market Value	\$29,957,081
Beginning Weighted Average to Maturity	1 Day
iviaturity	1 Day
Ending Book Value	\$28,881,176
Ending Market Value	\$28,881,176
Earnings for Period	\$676
Change in Book Value	(\$1,075,905)
Change in Market Value	(\$1,075,905)
Ending Weighted Average to Maturity	1 Day
Period Average Yield	0.036%
Period Average Benchmark **	0.041%

MONTHLY INVESTMENT REPORT (unaudited) Investment Interest Rates and Yields Earned FY2012-13 Compared to FY2013-14

	BANK %		INV PO	OLS %	U S AGEI	NCIES %	COMM P	APER %
	FY13	FY14	FY13	FY14	FY13	FY14	FY13	FY14
SEP	.01	.10	.0917	.0406	-	-	-	-
OCT	.01	-	.1018	.0407	-	-	-	-
NOV	-	1	.0918	.0406	-	-	-	-
DEC	-	ı	.1016	.0304	1	-	-	-
JAN	-	ı	.0810	.0304	-	-	-	-
FEB	-	ı	.0810	.02803	-	-	-	-
MAR	-	-	.1012	.0304	-	-	-	-
APR	-	-	.1011	.0204	-	-	-	-
MAY	-	-	.0610	.0204	-	-	-	-
JUN	-	-	.0610	.0305	-	-	-	
JUL	-	-	.0510	-	-	-	-	
AUG	-	-	.0410	-	-	-		

Q & A

I certify that the foregoing information is true and accurate to the best of my knowledge.

/s/ Jesus Amezcua, Assistant Superintendent

/s/ Rosa Maria Torres, Chief Accounting Officer

/s/ Teresa Coronado, Budget Analyst

/s/ John Weber, Accounting, Reporting and Compliance Officer



